

Grades 6-12 Spring 2022



Report created by Panorama Education

Spring 2022 Panorama Social-Emotional Learning: Student Competency & Well-Being Measures, Grades 6-12



Summary

Topic Description	Results	Compa	Comparison	
Emotion Regulation How well students regulate their emotions.	51% ▼1 since last survey	48%	Washington Township Public Schools (NJ)	
Grit How well students are able to persevere through setbacks to achieve important long-term goals.	59% 0 since last survey	53%	Washington Township Public Schools (NJ)	
Growth Mindset Student perceptions of whether they have the potential to change those factors that are central to their performance in school.	53% o since last survey	49%	Washington Township Public Schools (NJ)	
Self-Efficacy How much students believe they can succeed in achieving academic outcomes.	58% 1 since last survey	50%	Washington Township Public Schools (NJ)	
Self-Management How well students manage their emotions, thoughts, and behaviors in different situations.	77% ▼3 since last survey	69%	Washington Township Public Schools (NJ)	
Social Awareness How well students consider the perspectives of others and empathize with them.	68% ▼5 since last survey	62%	Washington Township Public Schools (NJ)	
Social Perspective-Taking The extent to which students consider the perspectives of their teachers.	55% ▼2 since last survey	49%	Washington Township Public Schools (NJ)	

403 responses

Spring 2022 Panorama Social-Emotional Learning: Student Competency & Well-Being Measures, Grades 6-12



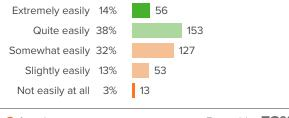
Emotion Regulation



District average: **48%** Washington Township Public Schools (NJ)

How did people respond?

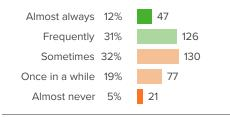
Q.1: When you are feeling pressured, how easily can you stay in control?



▼3 from last survey

Favorable: **52%**

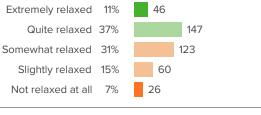
Q.2: How often are you able to pull yourself out of a bad mood?



▲ 3 from last survey

Favorable: 43%

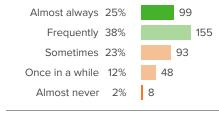
Q.3: When everybody around you gets angry, how relaxed can you stay?



▲ 1 from last survey

Favorable: 48%

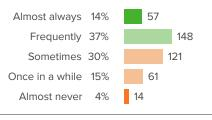
Q.4: How often are you able to control your emotions when you need to?



2 from last survey

Favorable: 63%

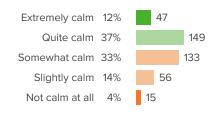
Q.5: Once you get upset, how often can you get yourself to relax?



2 from last survey

Favorable: **51%**

Q.6: When things go wrong for you, how calm are you able to remain?



▼ 2 from last survey

Favorable: 49%



Spring 2022 Panorama Social-Emotional Learning: Student Competency & Well-Being Measures, Grades 6-12

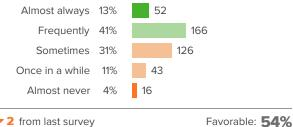


Grit



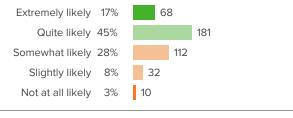
How did people respond?

Q.1: How often do you stay focused on the same goal for several months at a time?



2 from last survey

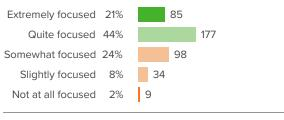
Q.2: If you fail to reach an important goal, how likely are you to try again?



▲ 3 from last survey

Favorable: 62%

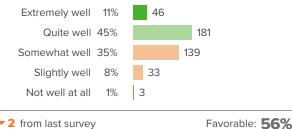
Q.3: When you are working on a project that matters a lot to you, how focused can you stay when there are lots of distractions?



▲ 3 from last survey

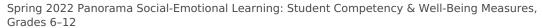
Favorable: 65%

Q.4: If you have a problem while working towards an important goal, how well can you keep working?



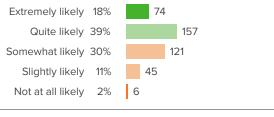
2 from last survey







Q.5: Some people pursue some of their goals for a long time, and others change their goals frequently. Over the next several years, how likely are you to continue to pursue one of your current goals?



▼3 from last survey

Favorable: 57%

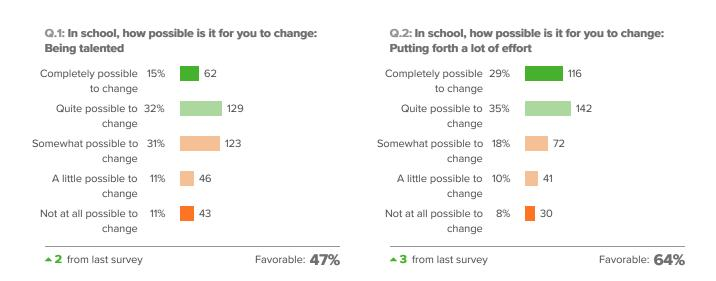
Spring 2022 Panorama Social-Emotional Learning: Student Competency & Well-Being Measures, Grades 6–12

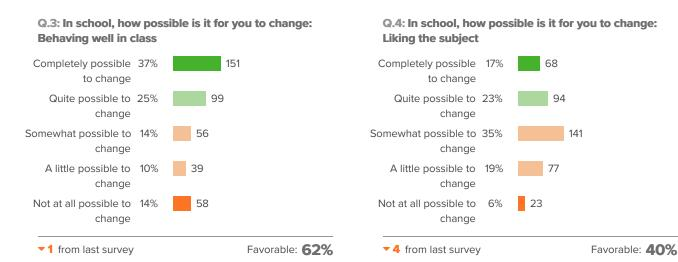


Growth Mindset



How did people respond?

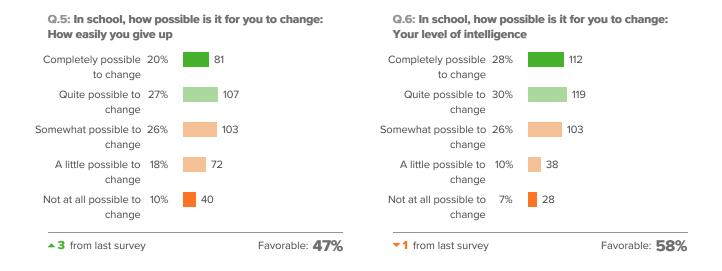






Spring 2022 Panorama Social-Emotional Learning: Student Competency & Well-Being Measures, Grades 6-12





Spring 2022 Panorama Social-Emotional Learning: Student Competency & Well-Being Measures, Grades 6-12



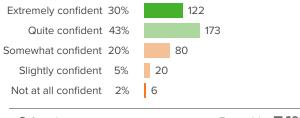
Self-Efficacy



50% Washington Township Public District average: Schools (NJ)

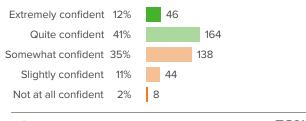
How did people respond?

Q.1: How confident are you that you can complete all the work that is assigned in your classes?



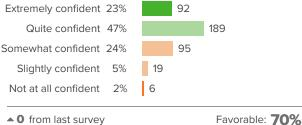
Favorable: 74% 0 from last survey

Q.2: When complicated ideas are presented in class, how confident are you that you can understand them?

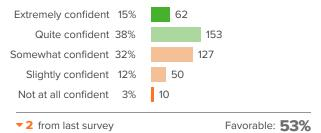


3 from last survey Favorable: 53%

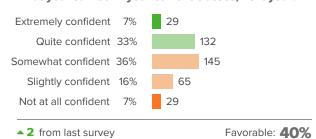
Q.3: How confident are you that you can learn all the material presented in your classes?



Q.4: How confident are you that you can do the hardest work that is assigned in your classes?



Q.5: How confident are you that you will remember what you learned in your current classes, next year?



Page 8 of 14 | This report was created on Tuesday, July 05, 2022



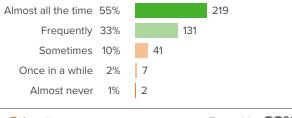
Self-Management



69% Washington Township Public District average: Schools (NJ)

How did people respond?

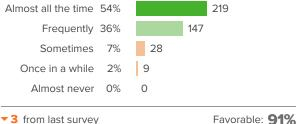
Q.1: During the past 30 days...How often did you come to class prepared?



Almost all the time 54%

follow directions in class?

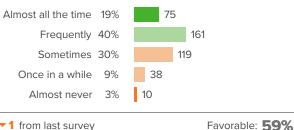
Q.2: During the past 30 days...How often did you



▼ 5 from last survey

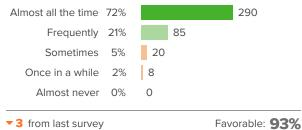
Favorable: 88%

Q.3: During the past 30 days...How often did you get your work done right away, instead of waiting until the last minute?

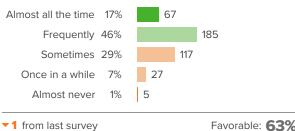


▼1 from last survey

Q.4: During the past 30 days...How often were you polite to adults?

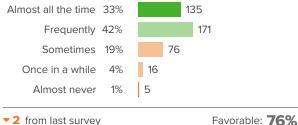


Q.5: During the past 30 days...How often did you pay attention and resist distractions?



Favorable: 63%

Q.6: During the past 30 days...When you were working independently, how often did you stay focused?



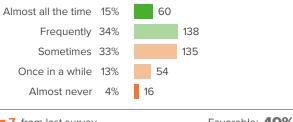
2 from last survey



Spring 2022 Panorama Social-Emotional Learning: Student Competency & Well-Being Measures, Grades 6-12



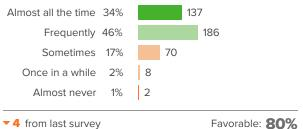
Q.7: During the past 30 days...How often did you remain calm, even when someone was bothering you or saying bad things?



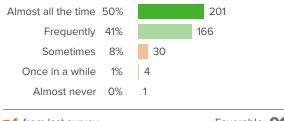
▼7 from last survey

Favorable: 49%

Q.8: During the past 30 days...How often did you allow others to speak without interruption?



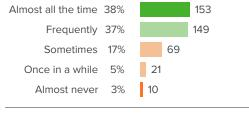
Q.9: During the past 30 days...How often were you polite to other students?



▼1 from last survey

Favorable: 91%

Q.10: During the past 30 days...How often did you keep your temper in check?



▼ 4 from last survey

Favorable: 75%

Spring 2022 Panorama Social-Emotional Learning: Student Competency & Well-Being Measures, Grades 6-12



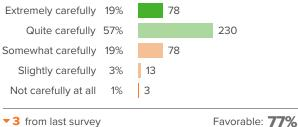
Social Awareness



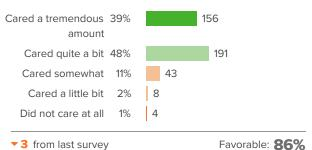
62% Washington Township Public District average: Schools (NJ)

How did people respond?

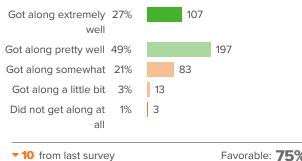
Q.1: During the past 30 days...How carefully did you listen to other people's points of view?



Q.2: During the past 30 days...How much did you care about other people's feelings?

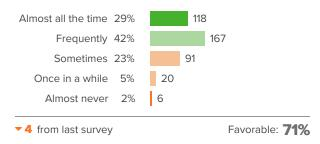


Q.3: During the past 30 days...How well did you get along with students who are different from you?



Favorable: 75%

Q.4: During the past 30 days...How often did you compliment others' accomplishments?

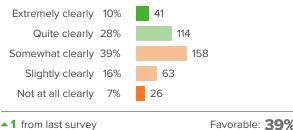




Spring 2022 Panorama Social-Emotional Learning: Student Competency & Well-Being Measures, Grades 6-12

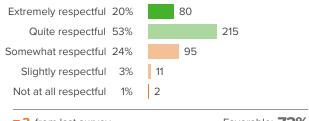


Q.5: During the past 30 days...How clearly were you able to describe your feelings?



Favorable: 39%

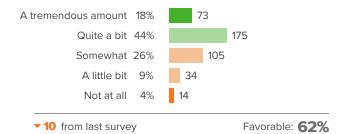
Q.6: During the past 30 days...When others disagreed with you, how respectful were you of their views?



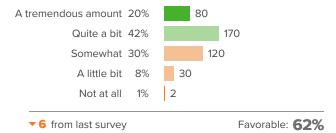
▼3 from last survey

Favorable: 73%

Q.7: During the past 30 days...To what extent were you able to stand up for yourself without putting others down?



Q.8: During the past 30 days...To what extent were you able to disagree with others without starting an argument?





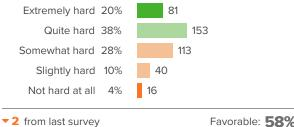
Social Perspective-Taking



49% Washington Township Public District average: Schools (NJ)

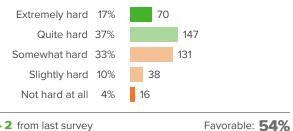
How did people respond?

Q.1: How hard do you try to understand your teachers' point of view?



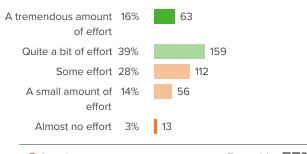
Favorable: 58%

Q.2: During class, how hard do you try to understand what your teachers are feeling?



2 from last survey

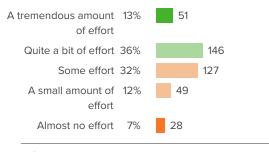
Q.3: Overall, how much effort do you put into figuring out what your teachers are thinking?



3 from last survey

Favorable: **55%**

Q.4: How much effort have you put into figuring out what your teachers' goals are?



▲ 0 from last survey

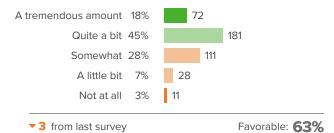
Favorable: 49%



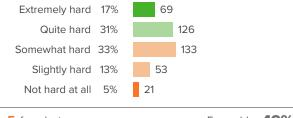
Spring 2022 Panorama Social-Emotional Learning: Student Competency & Well-Being Measures, Grades 6-12



Q.5: How much do you try to understand your teachers' motivation for doing different classroom activities?



Q.6: When your teachers seem to be in a worse mood than usual, how hard do you try to understand the reasons why?



▼5 from last survey

Favorable: 49%